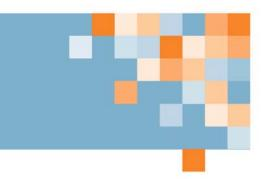




ITA Performance Measurement Report Updated to July 31, 2015





Service Plan Performance Indicators – July 31, 2015

| Measure Goal 1: Demonstrate increased industry eng | 2012/13 Results agement in ski | 2013/14 Results Ils training and | 2014/15 Results d number of en | 2015/16 Service Plan Target nployers spons | 2015/16 YTD Results oring |
|-----------------------------------------------------------------------------------------------------|--------------------------------------|----------------------------------------|--------------------------------------|-----------------------------------------------------|------------------------------------|
| apprentices | | | | | |
| Sponsor Value Index ⁽¹⁾ | 76 | 77 | 77 | 78 | Reported March 2016 |
| Total Registered Sponsors (2) | 9,188 | 9,548 | 9,958 | 10,500 | 10,045 |
| Goal 2: Align funding for apprenticeship trai demand | ning investmer | nts and service | es to meet labo | our market need | s and jobs in |
| Percentage of ITA Funded Foundation Seats in Top 10 In-Demand Trades ⁽³⁾ | 72% (2013/14) | 72% | 72% | 74% | 72% |
| Number of Credentials Issued | 8,042 | 7,059 | 7,514 | 8,000 | 2,968 |
| Goal 3: Align policies and programs to supp including apprentice harmonization and mob | | | ovincial and Pa | n-Canadian init | iatives, |
| Implementation of Harmonized Red Seal Trades ⁽⁴⁾ | n/a | n/a | n/a | 100% | Reported March 2016 |
| Goal 4: Demonstrate improved outcomes inc and under-represented groups. | cluding comple | tion rates and | transition to e | mployment for | youth, adults |
| Satisfaction with ITA Credentials ⁽⁵⁾ | | | | | |
| - Employers | 78 | 77 | 79 | 80 | Reported March 2016 |
| - Credential holders | 86 | 84 | 85 | 86 | Reported March 2016 |
| Continuation from Foundation to Apprenticeship ⁽⁶⁾ | 51% | 54% | 57% | 53% | 56% |
| Miscellaneous Measures | | | | | |
| Total Registered Participants: (Foundation 2015/16 YTD Results not included until March 2016) | 38,633 | 41,283 | 43,370 | - | 38,384 |
| - Adult Participants | 31,703 | 33,487 | 34,934 | - | 34,206 |
| - Youth Participants (7) | 3,338 | 4,247 | 4,497 | - | 4,178 |
| - Foundation Participants | 3,592 | 3,549 | 3,939 | - | Reported March 2016 |

| easure | 2012/13 Results | 2013/14 Results | 2014/15 Results | 2015/16 Service Plan Target | 2015/16 YTD Results |
|-------------------------------------------------------------|--------------------|--------------------|--------------------|-----------------------------------|---------------------------|
| Capacity Utilization ⁽⁸⁾ | 89.6% | 90.5% | 90.2% | - | Reported March 2016 |
| Apprenticeship Completion Rate (Cohort 2009/10) | 33% | 33% | 33% | - | 36% |
| Apprenticeship training spaces purchased ⁽¹⁰⁾ | 19,186 | 19,895 | 20,137 | - | 21,115 |

Notes:

(1) An indication of the value attached to apprenticeship and sponsorship outcomes by sponsors of apprentices. Survey based measurement on a 100-point index.

(2) The number of employers or organizations acting in the role of apprentice-sponsor.

(3) Top 10 Trades in Demand (with Foundation programs) are: Carpenters; Heavy Equipment Operators (except cranes); Electricians (except industrial and power system); Welders and related machine operators; Steamfitters-Pipefitters; Sprinkler System Installers; Construction Millwrights and Industrial Mechanics; Heavy-Duty Equipment Mechanics; Plumbers; and Bakers.

(4) Data Source: Canadian Council of Directors of Apprenticeship (CCDA), New West Partnership, Pan-Canadian Apprenticeship Mobility Protocol.

(5) Is an indication of the value attached to the primary system outcome by its two customer groups. Survey based measurement on a 100-point index.

(6) This measures the percentage of individuals who successfully complete a Foundation program and become an apprentice registered with the ITA 12 months from their Foundation credential achievement date.

(7) Secondary School Apprenticeship program registration rule was changed in January 2014 to comply with the province's definition: students are considered to be youth up to the end of the current school year in which they turn 19 years old. Prior year results have not been restated.

(8) A weighted average of both apprenticeship and foundation program post-secondary seat utilization, reflecting percent of ITA-funded seats filled by registered participants.

(9) Completion rate is a measure of the number of apprentices who have completed their program and obtained their Certificate of Qualification within 6 years of registration. The completion rate is calculated quarterly and then reported on a cumulative basis throughout the year. In the 2009/10 fiscal year, ITA implemented new software that enabled better tracking of apprentices from the modular welding program and cohorts from that program are now included in completion rate tracking.

(10) As a result of the new Welder Foundation program, training spaces provided through the former Welder C program are now counted in the Foundation spaces rather than counted in the Apprenticeship training spaces. Prior year results have been updated for consistency.

New Apprentice Registrations

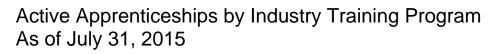
| | Month Total | Year to Date Total |
|------------------|-------------|--------------------|
| Fiscal 2012/13 * | | 15,461 |
| Fiscal 2013/14 * | | 15,482 |
| Fiscal 2014/15 * | | 15,648 |
| April 2015 | 923 | 923 |
| May 2015 | 1,186 | 2,109 |
| June 2015 | 1,207 | 3,316 |
| July 2015 | 1,000 | 4,316 |

Credentials Awarded

| | Certificate of Qualification | | Certificate of Completion | |
|---------------------------------------|----------------------------------------------|-------------|------------------------------|--------|
| Year-to-Date | Completed Industry Training Program | Challengers | Foundation ⁽¹⁾ | Total |
| Fiscal * 2012/13 as of March 31, 2013 | 6,620 | 1,422 | 4,948 | 12,990 |
| Fiscal * 2013/14 as of March 31, 2014 | 5,845 | 1,214 | 5,166 | 12,225 |
| Fiscal * 2014/15 as of March 31, 2015 | 6,181 | 1,333 | 6,136 | 13,650 |
| Fiscal * 2015/16 as of July 31, 2015 | 2,376 | 592 | 2,814 | 5,782 |

* APRIL 1 – MARCH 31

(1) Successful completers of Foundation Programs are issued a Certificate of Completion and receive credit towards an apprenticeship.



| Industry Training Program | Number of Active Apprenticeships | Number of Active Youth Apprenticeships ¹ |
|--------------------------------------------------------|----------------------------------------|-----------------------------------------------------------|
| Aircraft Maintenance Technician | 175 | 14 |
| Aircraft Structural Technician | 77 | - |
| Appliance Service Technician | 64 | 1 |
| Arborist Technician | 32 | - |
| Architectural Sheet Metal Worker | 252 | 3 |
| Asphalt Paving/Laydown Technician | 42 | - |
| Automotive Glass Technician | 88 | 5 |
| Automotive Painter (Automotive Refinishing Technician) | 41 | - |
| Automotive Refinishing Prep Technician | 167 | 36 |
| Automotive Service Technician | 2,218 | 454 |
| Baker | 217 | 34 |
| Boilermaker (Construction Boilermaker) | 133 | - |
| Boom Truck Operator - Folding Boom unlimited tonnage | 1 | - |
| Boom Truck Operator - Stiff Boom unlimited tonnage | 10 | - |
| Bricklayer (Mason) | 174 | 21 |
| Cabinetmaker (Joiner) | 321 | 34 |
| Carpenter | 4,443 | 606 |
| Climbing Arborist | 8 | - |
| Community Antenna TV Technician | 1 | - |
| Concrete Finisher (Cement Mason) | 145 | 4 |
| Construction Craft Worker | 217 | 33 |
| Construction Electrician (Electrician) | 7,468 | 480 |
| Cook | 7 | - |
| Dairy Production Technician | 121 | 104 |
| Dairy Production Technician 2 | 1 | - |

| Industry Training Program | Number of Active Apprenticeships | Number of Active Youth Apprenticeships ¹ |
|---------------------------------------------------------------------------------------------------|----------------------------------------|-----------------------------------------------------------|
| Diesel Engine Mechanic | 92 | 20 |
| Domestic/Commercial Gasfitter (Class B) | 243 | 6 |
| Drywall Finisher | 57 | 8 |
| Electric Motor System Technician (Winder Electrician) | 33 | - |
| Embalmer | 3 | - |
| Embalmer and Funeral Director | 40 | - |
| Floor Covering Installer | 47 | 3 |
| Funeral Director | 6 | - |
| Gasfitter (Class A) | 30 | - |
| Glazier | 314 | 10 |
| Hairstylist (Cosmetologist) | 1,065 | 355 |
| Heating Technician | 24 | 2 |
| Heavy Duty Equipment Technician | 1,528 | 181 |
| Heavy Equipment Operator | 458 | 30 |
| Inboard/Outboard Mechanic | 39 | 8 |
| Industrial Electrician | 178 | - |
| Industrial Mechanic (Millwright) Instrumentation and Control Technician (Industrial Instrument | 1,345 | 89 |
| Mechanic) | 353 | 9 |
| Insulator (Heat and Frost) (Heat & Frost Insulator) | 181 | - |
| Ironworker (Generalist) | 235 | 4 |
| Ironworker (Reinforcing) | 63 | - |
| Landscape Horticulturist | 279 | 21 |
| Lather (Interior Systems Mechanic) (Wall & Ceiling Installer) | 197 | 5 |
| Locksmith | 29 | 1 |
| Log Builder | 1 | - |
| Machinist | 336 | 18 |
| Marine Fitter | 14 | - |
| Marine Mechanical Technician | 29 | - |

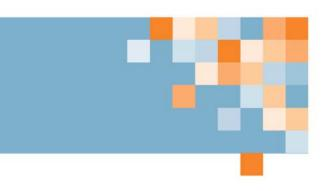
ITA Monthly Performance Measurement Report – July 31, 2015

| Industry Training Program | Number of Active Apprenticeships | Number of Active Youth Apprenticeships ¹ |
|-----------------------------------------------------------------------------------------|----------------------------------------|-----------------------------------------------------------|
| Marine Service Technician | 64 | 5 |
| Meatcutter | 120 | 24 |
| Metal Fabricator (Fitter) | 545 | 77 |
| Mobile Crane Operator - Hydraulic 80 tonnes and under | 41 | - |
| Mobile Crane Operator - Hydraulic unlimited tonnage | 16 | - |
| Mobile Crane Operator - Lattice Boom Friction Crane | 112 | - |
| Mobile Crane Operator - Lattice Boom Hydraulic Crane | 8 | - |
| Motor Vehicle Body Repairer (Metal & Paint) - Automotive Collision Repair Technician | 317 | 41 |
| Motorcycle Mechanic | 83 | 14 |
| Oil Heat System Technician | 1 | - |
| Painter And Decorator | 380 | 19 |
| Parts and Warehousing Person 1 | 99 | 18 |
| Partsperson | 61 | - |
| Petroleum Equipment Installer | 8 | - |
| Petroleum Equipment Service Technician | 17 | - |
| Piledriver And Bridgeworker | 99 | 1 |
| Planermill Maintenance Technician 2 | 1 | - |
| Plumber | 2,951 | 255 |
| Power Line Technician | 304 | - |
| Production Horticulturist | 102 | 84 |
| Professional Cook | 2,783 | 531 |
| Railway Car Technician | 79 | - |
| Recreation Vehicle Service Technician | 63 | 3 |
| Refrigeration and Air Conditioning Mechanic (Refrigeration Mechanic) | 860 | 30 |
| Residential Building Maintenance Worker | 12 | 4 |
| Residential Framing Technician | 3 | - |
| Residential Steep Roofer | 57 | - |
| Rig Technician | 531 | - |

| Industry Training Program | Number of Active Apprenticeships | Number of Active Youth Apprenticeships ¹ |
|----------------------------------------|----------------------------------------|-----------------------------------------------------------|
| Roofer (Roofer, Damp and Waterproofer) | 459 | 9 |
| Saw Filer | 104 | - |
| Security Systems Technician | 86 | - |
| Sheet Metal Worker | 636 | 18 |
| Sprinkler System Installer | 330 | 7 |
| Steamfitter-Pipefitter | 828 | 19 |
| Tilesetter | 22 | 3 |
| Tool and Die Maker | 3 | - |
| Tower Crane Operator | 30 | _ |
| Transport Trailer Technician | 34 | 1 |
| Truck and Transport Mechanic | 750 | 49 |
| Utility Arborist | 136 | 11 |
| Water Well Driller | 5 | 1 |
| Welder | 1,602 | 355 |
| Grand Total | 38,384 | 4,178 |

Note:

 The number of active youth apprenticeships measures the number of youth apprenticeships participating in the ACE IT and SSA programs in the reporting period. Total number of active youth apprenticeships (4,178) = youth apprenticeships in ACE IT (2,630) plus youth apprenticeships in SSA (1,877) less youth registered in both ACE IT and SSA programs (329).



New Apprenticeship Registrations by Industry Training Program Fiscal* 2015/16 – Registered July, 2015

| Industry Training Program | Number of New Apprenticeships |
|--------------------------------------------------------|-------------------------------------|
| Aircraft Maintenance Technician | 3 |
| Aircraft Structural Technician | 1 |
| Arborist Technician | 2 |
| Architectural Sheet Metal Worker | 3 |
| Asphalt Paving/Laydown Technician | 1 |
| Automotive Glass Technician | 4 |
| Automotive Painter (Automotive Refinishing Technician) | 2 |
| Automotive Refinishing Prep Technician | 7 |
| Automotive Service Technician | 48 |
| Baker | 11 |
| Boom Truck Operator - Stiff Boom unlimited tonnage | 1 |
| Bricklayer (Mason) | 2 |
| Cabinetmaker (Joiner) | 15 |
| Carpenter | 102 |
| Concrete Finisher (Cement Mason) | 2 |
| Construction Craft Worker | 10 |
| Construction Electrician (Electrician) | 146 |
| Dairy Production Technician | 3 |
| Diesel Engine Mechanic | 1 |
| Domestic/Commercial Gasfitter (Class B) | 12 |
| Drywall Finisher | 1 |
| Embalmer and Funeral Director | 11 |
| Gasfitter (Class A) | 2 |
| Glazier | 10 |

ita your ticket.

| Industry Training Program | Number of New Apprenticeships |
|----------------------------------------------------------------------------------------------------------------|-------------------------------------|
| Hairstylist (Cosmetologist) | 22 |
| Heating Technician | 1 |
| Heavy Duty Equipment Technician | 33 |
| Heavy Equipment Operator | 18 |
| Industrial Electrician | 3 |
| Industrial Mechanic (Millwright) Instrumentation and Control Technician (Industrial Instrument Mechanic) | 30 2 |
| Insulator (Heat and Frost) (Heat & Frost Insulator) | 1 |
| Ironworker (Generalist) | 1 |
| Ironworker (Reinforcing) | 1 |
| Landscape Horticulturist | 7 |
| Lather (Interior Systems Mechanic) (Wall & Ceiling Installer) | 1 |
| Locksmith | 1 |
| Machinist | 1 |
| Marine Mechanical Technician | 6 |
| Meatcutter | 7 |
| Metal Fabricator (Fitter) | 13 |
| Mobile Crane Operator - Hydraulic 80 tonnes and under | 2 |
| Mobile Crane Operator - Hydraulic unlimited tonnage | 1 |
| Mobile Crane Operator - Lattice Boom Friction Crane | 3 |
| Motor Vehicle Body Repairer (Metal & Paint) - Automotive Collision Repair Technician | 11 |
| Motorcycle Mechanic | 2 |
| Painter And Decorator | 15 |
| Parts and Warehousing Person 1 | 4 |
| Partsperson | 8 |
| Petroleum Equipment Installer | 1 |
| Piledriver And Bridgeworker | 2 |
| Plumber | 57 |

| Industry Training Program | Number of New Apprenticeships |
|----------------------------------------------------------------------|-------------------------------------|
| Power Line Technician | 16 |
| Production Horticulturist | 6 |
| Professional Cook | 109 |
| Recreation Vehicle Service Technician | 1 |
| Refrigeration and Air Conditioning Mechanic (Refrigeration Mechanic) | 9 |
| Residential Steep Roofer | 2 |
| Rig Technician | 31 |
| Roofer (Roofer, Damp and Waterproofer) | 7 |
| Saw Filer | 4 |
| Security Systems Technician | 5 |
| Sheet Metal Worker | 12 |
| Sprinkler System Installer | 16 |
| Steamfitter-Pipefitter | 21 |
| Tilesetter | 1 |
| Tower Crane Operator | 1 |
| Truck and Transport Mechanic | 17 |
| Water Well Driller | 1 |
| Welder | 87 |
| Grand Total | 1,000 |

* April 1 – March 31