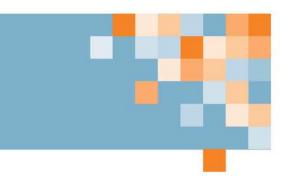




ITA Performance Measurement Report

Updated to June 30, 2018



Service Plan Performance Indicators – June 30, 2018

| Measure | 2015/16 Results | 2016/17 Results | 2017/18 Results | 2018/19 Service Plan Target | 2018/19 YTD Results |
|--|---------------------------|--------------------|---------------------|---|---------------------------|
| Goal 1: Make Apprentices More Successful | | | | | |
| Number of Credentials Issued ⁽¹⁾ - Certificates of Qualification | 7,640 | 7,756 | 7,240 | 8,752 | 2,287 |
| Youth Program Participants (2) | n/a | 4,795 | 5,303 | 5,500 | Reported July 2019 |
| Reporting Apprenticeships ⁽³⁾ | 37,895 | 36,978 | 37,703 | 37,525 | 37,747 |
| - Indigenous Peoples | 2,127 | 2,296 | 2,570 | 2,493 | 2,604 |
| - Women ⁽⁴⁾ | 3,919 | 3,595 | 3,527 | 3,675 | 3,442 |
| Goal 2: Enable More Employers to Provide Total Registered Sponsors ⁽⁵⁾ | an Excellent Ap 10,298 | prenticeship E | xperience 10,666 | 11,000 | 10,606 |
| Value Employer Sponsors Place on Credential ⁽⁶⁾ | 78 | 80 | 80 | 80 | Reported March 2019 |
| Goal 3: Collaborate with Training Partners t | o Ensure the Be | est Training Ex | perience for A | pprentices | |
| Satisfaction with ITA Credentials ⁽⁶⁾ | | | | | |
| - Employers & Sponsors | 80% | 80% | 78% | 80% | Reported March 2019 |
| - Credential Holders | 83% | 83% | 84% | 86% | Reported March 2019 |
| Goal 4: Deliver Innovation for Effective App | renticeships | | | | |
| Develop Performance Measures For Innovation and Technology | n/a | n/a | n/a | Performance Measure Identified for 2019/20 | Reported March 2019 |

| easure iscellaneous Measures | 2015/16 Results | 2016/17 Results | 2017/18 Results | 2018/19 Service Plan Target | 2018/19 YTD Results |
|---|--------------------|--------------------|--------------------|-----------------------------------|---------------------------|
| ITA Funded Foundation Program Registrations ⁽⁷⁾ | 5,157 | 5,302 | 4,415 | - | Reported March 2019 |
| Continuation from Foundation to Apprenticeship ⁽⁸⁾ | 53% | 47% | 45% | - | 47% |
| Capacity Utilization (9) | 91.3% | 92.0% | 89.0% | - | Reported March 2019 |
| Apprenticeship Completion Rate (Cohort 2012/13) | 40% | 44% | 45% | - | Reported July 2019 |
| Apprenticeship training spaces purchased | 20,287 | 20,133 | 20,829 | - | 20,722 |

Notes:

(1) ITA will develop a performance management and reporting framework in 2018/19. While new measures are being developed as part of the framework, this performance measure will be based on certificates of qualification, consistent with the methodology used in the February 2017 Service Plan.

(2) Youth Program Participants is a count of all students who registered in any youth trades program in this school year. If a student registers in two programs in one year (e.g. TRAIN and WORK), they are only counted once.

(3) Data Source: ITA Direct Access information system.

(4) Administrative changes to the Hairstylist program in 2016 have resulted in new registrations now counting as foundation registrations rather than apprenticeship, resulting in a reduction of approximately 200 women reporting apprenticeships.

(5) ITA will develop a performance management and reporting framework in 2018/19. While new measures are being developed as part of the framework, this performance measure will be based on Total Registered Sponsors, consistent with the methodology used in the February 2017 Service Plan.

(6) Data Source: Since 2012/13 Sentis Market Research has been commissioned by ITA to conduct the survey for this performance measure (formerly called Sponsor Value Index). Data is collected by combined telephone and online surveys. Industry best practices and quality assurance methods are employed throughout the process. Survey analysis includes a margin of error in which the targets must fall.

(7) The number of Foundation Program students attending a course funded by ITA, excluding Youth Train in Trades students identified as attending post-secondary Foundation Programs.

(8) This measures the percentage of individuals who successfully complete a Foundation program and become an apprentice registered with the ITA 12 months from their Foundation credential achievement date. This includes results for ITA youth program participants from the Youth Train in Trades and Youth Work in Trades programs.

(9) A weighted average of both apprenticeship and foundation program post-secondary seat utilization, reflecting percent of ITA-funded seats filled by registered participants.

(10) Completion rate is a measure of the number of apprentices who have completed their program and obtained their Certificate of Qualification within 6 years of registration. The completion rate is calculated quarterly and then reported on a cumulative basis throughout the year.

ITA Monthly Performance Measurement Report – June 30, 2018

New Apprenticeship Registrations ⁽¹⁾

| | Year to Date Total | | |
|------------------|--------------------|--|--|
| Fiscal 2015/16 * | 13,240 | | |
| Fiscal 2016/17 * | 12,893 | | |
| Fiscal 2017/18 * | 13,160 | | |
| Fiscal 2018/19 * | 3,510 | | |

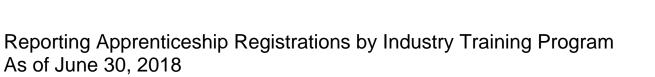
Credentials Awarded

| | Certificate of Qualification | | Certificate of Completion | |
|---------------------------------------|--|-------------|------------------------------|--------|
| Year-to-Date | Completed Industry Training Program | Challengers | Foundation ⁽²⁾ | Total |
| Fiscal * 2015/16 as of March 31, 2016 | 6,058 | 1,582 | 6,628 | 14,268 |
| Fiscal * 2016/17 as of March 31, 2017 | 6,217 | 1,539 | 6,668 | 14,424 |
| Fiscal * 2017/18 as of March 31, 2018 | 6,007 | 1,233 | 5,980 | 13,220 |
| Fiscal * 2018/19 as of June 30, 2018 | 1,919 | 368 | 1,701 | 3,988 |

* APRIL 1 – MARCH 31

(1) ITA program revisions to Welder C (January 2014) and Hairstylist (April 2016), now categorize registrations as Foundation participants. ITA has improved its methodology (September 2015) to track youth participating in trades training programs and as a result, participants in the Youth Train in Trades (formerly ACE IT) program are no longer included in the Apprentice registrations count.

(2) Successful completers of Foundation Programs, from all designated Foundation Program providers, are issued a Certificate of Completion and receive credit towards an apprenticeship.



| Industry Training Program | Number of Active Apprenticeships | Number of Active Youth Work in Trades Apprenticeships ¹ |
|--|--|---|
| Aircraft Maintenance Technician | 134 | 3 |
| Aircraft Structural Technician | 38 | - |
| Appliance Service Technician | 64 | 1 |
| Arborist Technician | 28 | 1 |
| Architectural Sheet Metal Worker | 230 | 3 |
| Asphalt Paving/Laydown Technician | 33 | - |
| Automotive Glass Technician | 190 | 4 |
| Automotive Painter (Automotive Refinishing Technician) | 43 | - |
| Automotive Refinishing Prep Technician | 168 | 14 |
| Automotive Service Technician | 2,414 | 183 |
| Baker | 193 | 13 |
| Boilermaker (Construction Boilermaker) | 106 | - |
| Bricklayer (Mason) | 112 | 14 |
| Cabinetmaker (Joiner) | 332 | 32 |
| Carpenter | 5,328 | 401 |
| Climbing Arborist | 6 | - |
| Concrete Finisher (Cement Mason) | 87 | 2 |
| Construction Craft Worker (Labourer) | 256 | - |
| Construction Electrician | 7,601 | 325 |
| Cook | 3 | - |
| Dairy Production Technician | 130 | 125 |
| Diesel Engine Mechanic | 72 | 2 |
| Domestic/Commercial Gasfitter (Class B) | 372 | 11 |
| Drywall Finisher | 81 | 8 |
| Electric Motor System Technician (Winder Electrician) | 28 | - |


| Industry Training Program | Number of Active Apprenticeships | Number of Active Youth Work in Trades Apprenticeships ¹ |
|---|--|---|
| Embalmer | 2 | - |
| Embalmer and Funeral Director | 52 | - |
| Floor Covering Installer | 59 | 4 |
| Funeral Director | 14 | - |
| Gasfitter (Class A) | 28 | - |
| Glazier | 307 | 3 |
| Hairstylist | 523 | 134 |
| Heavy Duty Equipment Technician | 1,434 | 105 |
| Heavy Equipment Operator | 135 | 27 |
| Inboard/Outboard Mechanic | 10 | - |
| Industrial Electrician | 285 | 5 |
| Industrial Mechanic (Millwright) | 1,248 | 44 |
| Instrumentation and Control Technician (Industrial Instrument Mechanic) | 209 | 1 |
| Insulator (Heat and Frost) (Heat & Frost Insulator) | 227 | 2 |
| Ironworker (Generalist) | 168 | 5 |
| Ironworker (Reinforcing) | 49 | 3 |
| Landscape Horticulturist | 276 | 18 |
| Lather (Interior Systems Mechanic) (Wall & Ceiling Installer) | 224 | 4 |
| Locksmith | 16 | 1 |
| Machinist | 293 | 35 |
| Marine Engine Mechanic | 1 | - |
| Marine Mechanical Technician | 51 | 4 |
| Marine Service Technician | 78 | 3 |
| Meatcutter | 120 | 27 |
| Metal Fabricator (Fitter) | 449 | 38 |
| Mobile Crane Operator | 113 | - |
| Mobile Crane Operator - Hydraulic 80 tonnes and under | 17 | - |
| Mobile Crane Operator - Lattice Boom Friction Crane | 17 | - |

| Industry Training Program | Number of Active Apprenticeships | Number of Active Youth Work in Trades Apprenticeships ¹ |
|--|--|---|
| Motor Vehicle Body Repairer (Metal & Paint) - Automotive Collision Repair Technician | 421 | 38 |
| Motorcycle Mechanic | 97 | 9 |
| Painter And Decorator Parts and Warehousing Person 1 | 415 107 | 12 17 |
| Partsperson | 41 | - |
| Piledriver And Bridgeworker | 75 | 1 |
| Plumber | 3,576 | 148 |
| Power Line Technician | 193 | 1 |
| Production Horticulturist | 85 | 69 |
| Professional Cook | 2,400 | 349 |
| Railway Car Technician | 99 | - |
| Recreation Vehicle Service Technician Refrigeration and Air Conditioning Mechanic (Refrigeration Mechanic) | 74 | 3 |
| Residential Building Maintenance Worker | 13 | - |
| Residential Steep Roofer | 12 | - |
| Rig Technician | 154 | - |
| Roofer (Roofer, Damp and Waterproofer) | 539 | 39 |
| Saw Filer | 125 | - |
| Security Systems Technician | 105 | 1 |
| Sheet Metal Worker | 802 | 29 |
| Sprinkler System Installer | 348 | 7 |
| Steamfitter-Pipefitter | 524 | 5 |
| Tilesetter | 20 | 1 |
| Tool and Die Maker | 1 | - |
| Tower Crane Operator | 49 | - |
| Transport Trailer Technician | 36 | 3 |
| Truck and Transport Mechanic | 793 | 42 |

| Industry Training Program | Number of Active Apprenticeships | Number of Active Youth Work in Trades Apprenticeships ¹ |
|---------------------------|--|---|
| Utility Arborist | 146 | 8 |
| Water Well Driller | 3 | 2 |
| Welder | 940 | 113 |
| Grand Tota | I 37,747 | 2,532 |

Note:

 In August 2015, ITA has improved its methodology to track youth participating in trades training programs and as a result, future participants in the Youth Train in Trades (formerly ACE IT) program will no longer register as youth apprenticeships. Youth Train in Trades apprenticeships will be phased out and the Number of Active Youth Apprenticeships will continue to represent Youth Work in Trades (formerly SSA) apprenticeships.



New Apprenticeship Registrations by Industry Training Program Fiscal* 2018/19 – Registered June, 2018

| Industry Training Program | Number of New Apprenticeships |
|--|-------------------------------------|
| Aircraft Maintenance Technician | 4 |
| Aircraft Structural Technician | 3 |
| Appliance Service Technician | 1 |
| Arborist Technician | 2 |
| Architectural Sheet Metal Worker | 9 |
| Automotive Glass Technician | 5 |
| Automotive Painter (Automotive Refinishing Technician) | 4 |
| Automotive Refinishing Prep Technician | 14 |
| Automotive Service Technician | 84 |
| Baker | 4 |
| Bricklayer (Mason) | 2 |
| Cabinetmaker (Joiner) | 9 |
| Carpenter | 134 |
| Climbing Arborist | 1 |
| Concrete Finisher (Cement Mason) | 2 |
| Construction Craft Worker | 5 |
| Construction Electrician | 166 |
| Dairy Production Technician | 9 |
| Diesel Engine Mechanic | 1 |
| Domestic/Commercial Gasfitter (Class B) | 14 |
| Drywall Finisher | 9 |
| Glazier | 6 |
| Hairstylist | 24 |
| Heavy Duty Equipment Technician | 57 |

| Industry Training Program | Number of New Apprenticeships |
|---|-------------------------------------|
| Heavy Equipment Operator | 17 |
| Industrial Electrician | 11 |
| Industrial Mechanic (Millwright) | 39 |
| Instrumentation and Control Technician (Industrial Instrument Mechanic) | 2 |
| Insulator (Heat and Frost) (Heat & Frost Insulator) | 5 |
| Ironworker (Generalist) | 15 |
| Landscape Horticulturist | 10 |
| Lather (Interior Systems Mechanic) (Wall & Ceiling Installer) | 14 |
| Machinist | 16 |
| Marine Mechanical Technician | 1 |
| Marine Service Technician | 2 |
| Meatcutter | 2 |
| Metal Fabricator (Fitter) | 18 |
| Mobile Crane Operator | 6 |
| Mobile Crane Operator - Hydraulic 80 tonnes and under | 1 |
| Motor Vehicle Body Repairer (Metal & Paint) - Automotive Collision Repair Technician | 19 |
| Motorcycle Mechanic | 4 |
| Painter And Decorator | 13 |
| Parts and Warehousing Person 1 | 5 |
| Partsperson | 2 |
| Piledriver And Bridgeworker | 3 |
| Plumber | 77 |
| Production Horticulturist | 18 |
| Professional Cook | 104 |
| Recreation Vehicle Service Technician | 2 |
| Refrigeration and Air Conditioning Mechanic (Refrigeration Mechanic) | 35 |
| Rig Technician | 4 |
| Roofer (Roofer, Damp and Waterproofer) | 19 |

| Industry Training Program | Number of New Apprenticeships |
|------------------------------|-------------------------------------|
| Saw Filer | 4 |
| Security Systems Technician | 4 |
| Sheet Metal Worker | 31 |
| Sprinkler System Installer | 8 |
| Steamfitter-Pipefitter | 15 |
| Tilesetter | 2 |
| Tower Crane Operator | 2 |
| Transport Trailer Technician | 2 |
| Truck and Transport Mechanic | 24 |
| Utility Arborist | 2 |
| Welder | 50 |
| Grand Total | 1,177 |

* April 1 – March 31